# HOMELEGANCE

## **Assembly Instruction**

ITEM NO.: 9329GY-2

LOVESEAT

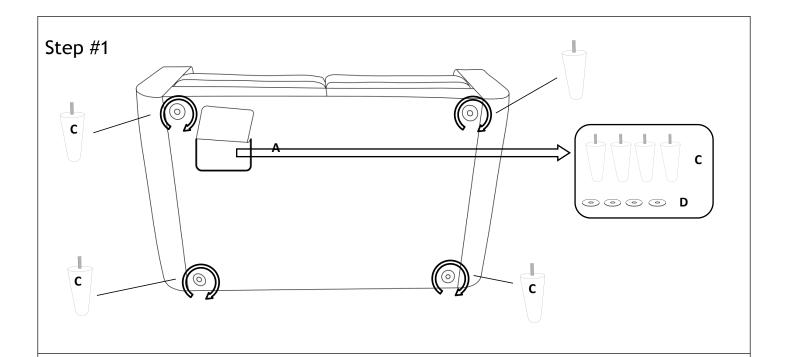


Legs & hardware are stored at the bottom of seat, please take out the legs and hardware for assembly.

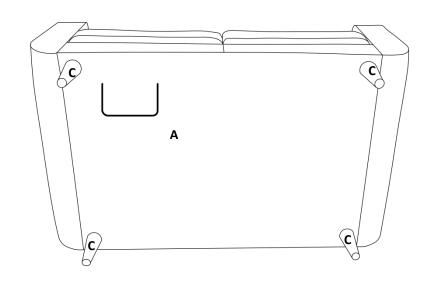
Note: Do not use power tools for assembly. Power tools increase the risk of over tightening which lead to spliting or cracking the wood.


## Component list

No	Drawing	Qty	Description
А		1	SEAT
В		2	PILLOW
С		4	WOODEN LEG
D	0	4	FLAT WASHER Φ=1.77"



# Step #2





### **Care Instruction for Velvet Furniture:**

In order to maintain the original appearance of your Velvet Furniture, please follow below simple care procedures:

- Avoid exposing furniture directly to sunlight or heating and air conditioning outlets. Sunlight and or exposure to heating and air conditioning outlets will fade/damage Velvet.
- Vacuum or wipe with a soft cloth to remove dust.



For items use on wooden floor, hard surfaces or carpets, it is recommended to Install protective pads under all legs and supports to avoid/prevent from damages/scratches and discoloration.